



1515 Center Street
Lansing, MI 48096
(517) 318-3800
support@EMSSurveyTeam.com
www.EMSSurveyTeam.com

Patient Experience Report

October 1, 2022 to October 31, 2022

Division: Clinton

Your Score

95.66

Your Patients in this Report

28

Total Patients in this Report

5,334

Total EMS Organizations

220





Executive Summary

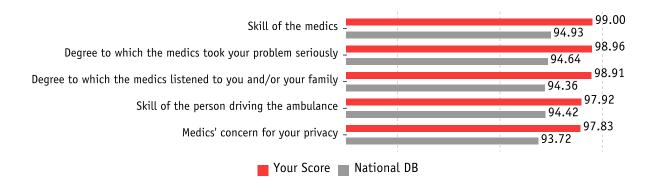
Your overall score for the time period selected is **95.66**. This is a difference of **1.55** from your previous period's score of **94.11**.

Your overall Top Box score, which represents the percentage of the highest possible rating Very Good, is **89.00%**.

In addition, your rolling 12- month score of **93.59** is a difference of **1.74** from the national database score of **91.85**.

When compared to all organizations in the national database, your score of **93.59** is ranked **32nd** and **6th** for comparably sized organizations.

5 Highest Scores



5 Lowest Scores

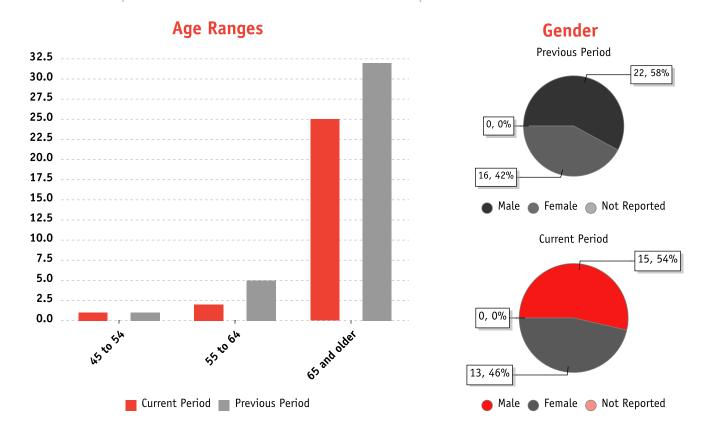






Demographics — This report provides basic information about the patient's age and gender.

		Previous	Previous Period			Current	Not	
	Total	Male	Female	Reported	Total	Male	Female	Reported
45 to 54	1	0	1	0	1	0	1	0
55 to 64	5	3	2	0	2	0	2	0
65 and older	32	19	13	0	25	15	10	0
Total	38	22	16	0	28	15	13	0

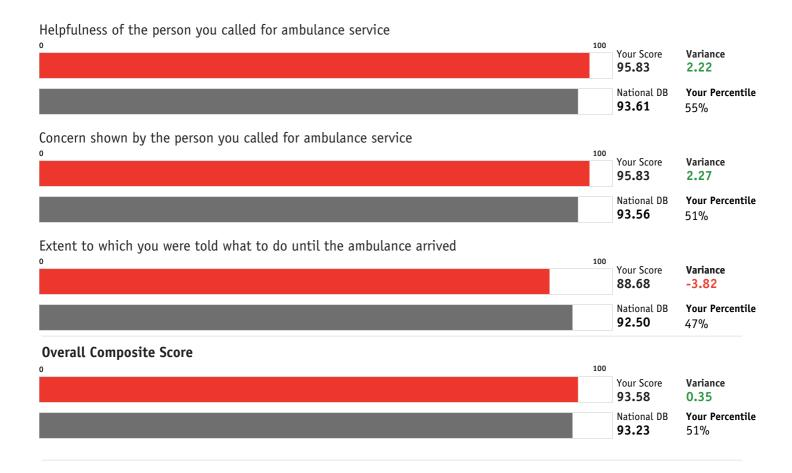






Dispatch Composite

This report shows mean scores for each Dispatch survey item and the overall composite score. The first column shows your organization score with the national database score below it. The second column is the difference between your score and the database mean.

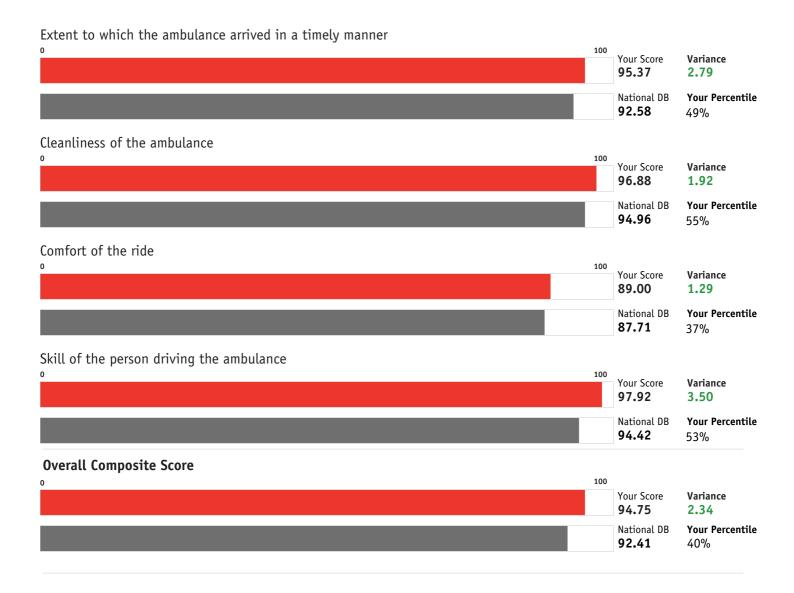






Ambulance Composite

This report shows mean scores for each Ambulance survey item and the overall composite score. The first column shows your organization score with the national database score below it. The second column is the difference between your score and the database mean.

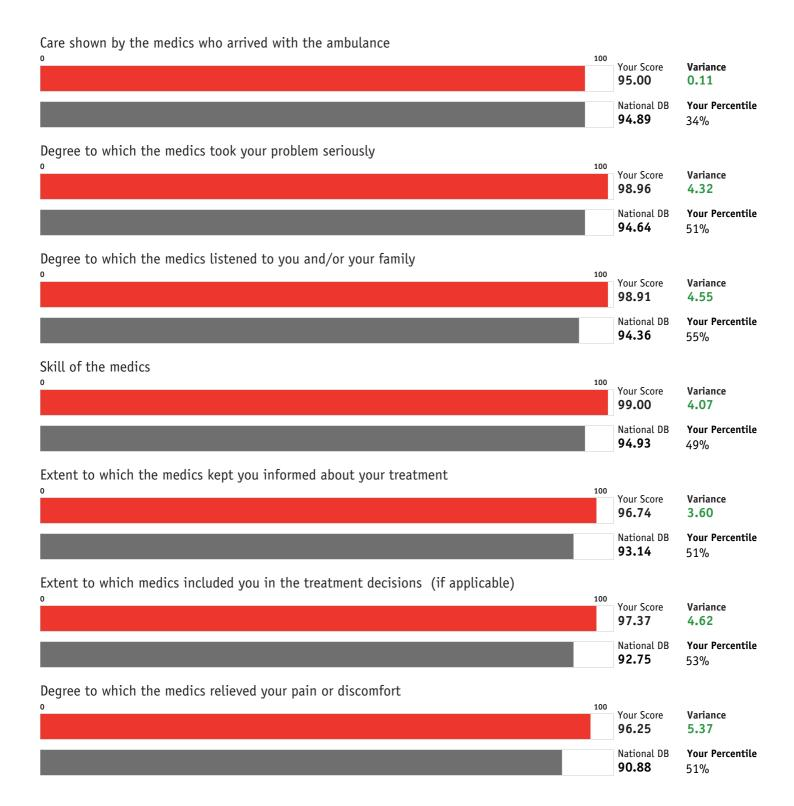






Medic Composite

This report shows mean scores for each Medic survey item and the overall composite score. The first column shows your organization score with the national database score below it. The second column is the difference between your score and the database mean.

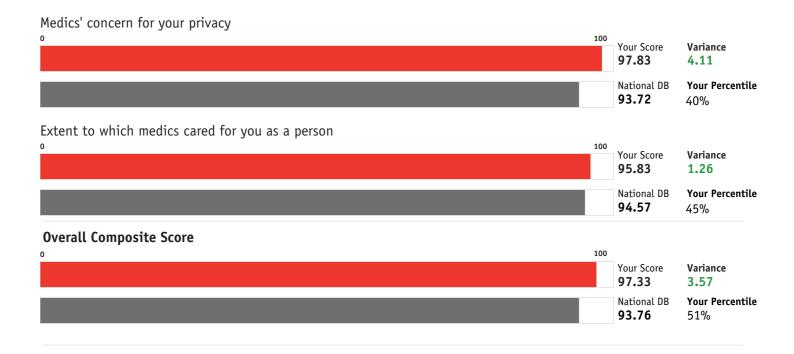






Medic Composite

This report shows mean scores for each Medic survey item and the overall composite score. The first column shows your organization score with the national database score below it. The second column is the difference between your score and the database mean.







Billing Office Staff Composite

This report shows mean scores for each Billing Office Staff survey item and the overall composite score. The first column shows your organization score with the national database score below it. The second column is the difference between your score and the database mean.

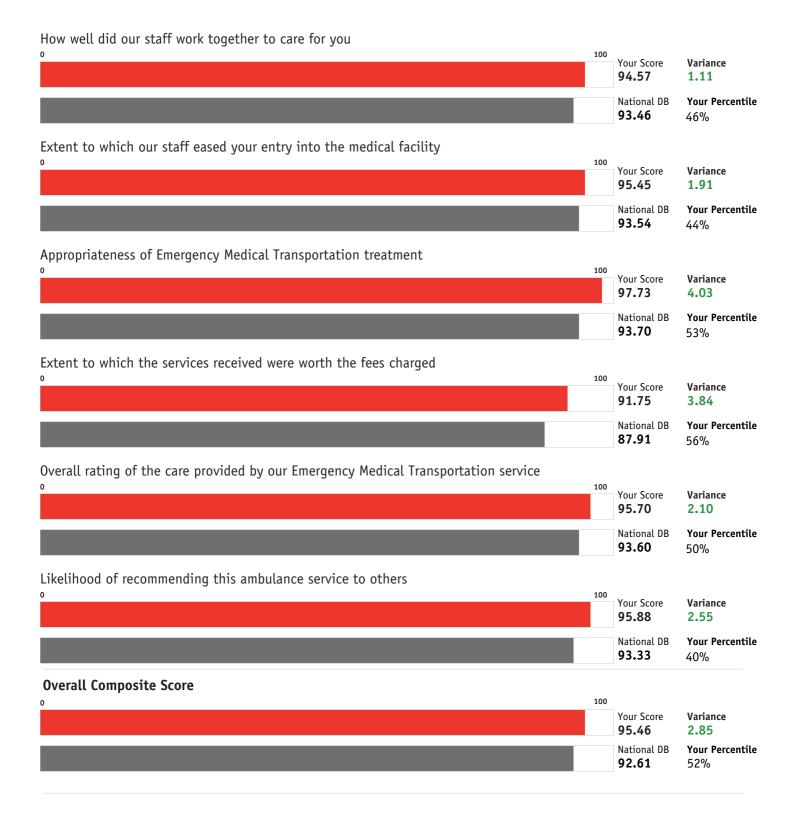






Overall Experience Composite

This report shows mean scores for each Overall Experience survey item and the overall composite score. The first column shows your organization score with the national database score below it. The second column is the difference between your score and the database mean.







Question Analysis

This report shows your current score for the time period selected compared to the corresponding previous time period and the change between the two periods. The national DB score is included for reference

			, , , ,	
Dispatch Composite	Current	Previous	` , ,	National DB
Helpfulness of the person you called for ambulance service	95.83	94.53	1.30	93.61
Concern shown by the person you called for ambulance service	95.83	94.53	1.30	93.56
Extent to which you were told what to do until the ambulance arrived	88.68	94.53	-5.85	92.50
Ambulance Composite	Current	Previous	(+/-)	National DB
Extent to which the ambulance arrived in a timely manner	95.37	92.13	3.24	92.58
Cleanliness of the ambulance	96.88	96.53	0.35	94.96
Comfort of the ride	89.00	89.74	-0.74	87.71
Skill of the person driving the ambulance	97.92	95.00	2.92	94.42
Medic Composite	Current	Previous	(+/-)	National DB
Care shown by the medics who arrived with the ambulance	95.00	94.29	0.71	94.89
Degree to which the medics took your problem seriously	98.96	95.00	3.96	94.64
Degree to which the medics listened to you and/or your family	98.91	95.00	3.91	94.36
Skill of the medics	99.00	95.71	3.29	94.93
Extent to which the medics kept you informed about your treatment	96.74	94.12	2.62	93.14
Extent to which medics included you in the treatment decisions (if applicable)	97.37	92.31	5.06	92.75
Degree to which the medics relieved your pain or discomfort	96.25	91.70	4.55	90.88
Medics' concern for your privacy	97.83	93.18	4.65	93.72
Extent to which medics cared for you as a person	95.83	94.29	1.54	94.57
Billing Office Staff Composite	Current	Previous	(+/-)	National DB
Professionalism of the staff in our billing office	90.63	95.00	-4.37	88.44
Willingness of the staff in our billing office to address your needs	90.63	95.00	-4.37	88.50





Question Analysis (Continued)

Overall Experience Composite	Current	Previous	(+/-) I	National DB
How well did our staff work together to care for you	94.57	92.42	2.15	93.46
Extent to which our staff eased your entry into the medical facility	95.45	93.94	1.51	93.54
Appropriateness of Emergency Medical Transportation treatment	97.73	94.12	3.61	93.70
Extent to which the services received were worth the fees charged	91.75	92.31	-0.56	87.91
Overall rating of the care provided by our Emergency Medical Transportation	95.70	97.66	-1.96	93.60
Likelihood of recommending this ambulance service to others	95.88	96.09	-0.21	93.33





Monthly Breakdown

This report provides individual item scores by month, your overall organization monthly score, and the number of survey respondents.

	Jan 2022	Mar 2022	Apr 2022	May 2022	Jun 2022	Jul 2022	Aug 2022	Sep 2022	0ct 2022
Helpfulness of the person you called for ambulance service	100.00	96.76	95.73	96.88	98.98	94.17	95.98	94.53	95.83
Concern shown by the person you called for ambulance service	100.00	96.35	96.88	95.31	97.92	96.55	95.37	94.53	95.83
Extent to which you were told what to do until the ambulance arrived	100.00	94.25	97.22	95.69	96.67	93.27	93.27	94.53	88.68
Extent to which the ambulance arrived in a timely manner	100.00	96.35	96.67	98.48	97.69	95.31	92.54	92.13	95.37
Cleanliness of the ambulance	100.00	96.29	95.12	96.88	98.11	95.69	95.37	96.53	96.88
Comfort of the ride	100.00	87.98	91.07	92.50	96.15	88.79	91.98	89.74	89.00
Skill of the person driving the ambulance	100.00	95.74	97.56	98.21	96.70	95.83	97.12	95.00	97.92
Care shown by the medics who arrived with the ambulance	100.00	96.67	98.84	96.97	99.02	95.69	94.61	94.29	95.00
Degree to which the medics took your problem seriously	100.00	96.67	98.26	96.21	99.52	95.54	95.10	95.00	98.96
Degree to which the medics listened to you and/or your family	100.00	96.80	98.26	96.21	100.00	95.54	96.00	95.00	98.91
Skill of the medics	100.00	96.56	98.81	95.45	100.00	93.10	94.12	95.71	99.00
Extent to which the medics kept you informed about your treatment	100.00	94.96	97.44	95.97	98.98	90.74	95.00	94.12	96.74
Extent to which medics included you in the treatment decisions (if	100.00	95.35	96.43	95.37	99.40	95.24	96.53	92.31	97.37
Degree to which the medics relieved your pain or discomfort	75.00	94.28	97.37	95.16	96.43	90.63	91.67	91.70	96.25
Medics' concern for your privacy	100.00	96.26	98.17	95.00	98.96	91.67	95.74	93.18	97.83
Extent to which medics cared for you as a person	100.00	97.32	98.81	95.83	99.51	93.75	96.35	94.29	95.83
Professionalism of the staff in our billing office		93.75	97.22	96.67	97.62	92.50	94.64	95.00	90.63
Willingness of the staff in our billing office to address your needs		93.63	97.22	96.43	97.22	94.44	96.15	95.00	90.63
How well did our staff work together to care for you	100.00	95.47	96.05	95.97	97.96	93.10	94.39	92.42	94.57
Extent to which our staff eased your entry into the medical facility	100.00	95.53	96.62	95.97	96.94	91.96	95.93	93.94	95.45
Appropriateness of Emergency Medical Transportation treatment	100.00	96.04	97.97	95.16	98.44	96.15	93.60	94.12	97.73
Extent to which the services received were worth the fees charged	100.00	90.64	97.32	93.00	95.83	93.75	92.24	92.31	91.75
Overall rating of the care provided by our Emergency Medical Transportation	100.00	95.74	98.08	95.97	97.55	96.43	94.68	97.66	95.70
Likelihood of recommending this ambulance service to others	100.00	96.34	96.79	95.83	97.45	94.83	95.35	96.09	95.88
Overall Score	98.86	95.39	97.08	95.89	98.10	94.00	94.73	94.11	95.66
Respondents	1	147	47	35	55	32	59	39	28





Monthly Overall Survey Score







Greatest Increase and Decrease in Scores by Question

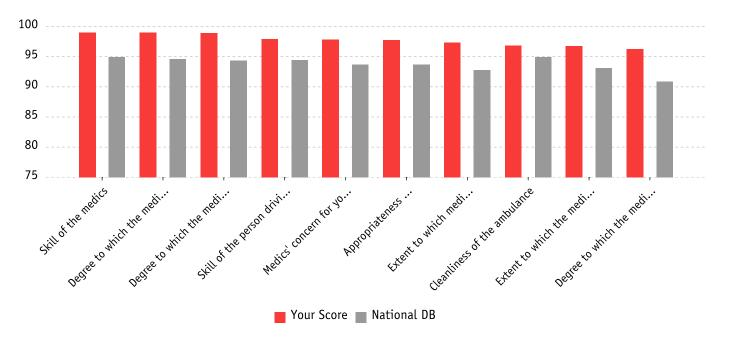
Increases	Current	Previous	(+/-)	National DB
Extent to which medics included you in the treatment decisions (if applicable)	97.37	92.31	5.06	92.75
Medics' concern for your privacy	97.83	93.18	4.64	93.72
Degree to which the medics relieved your pain or discomfort	96.25	91.70	4.55	90.88
Degree to which the medics took your problem seriously	98.96	95.00	3.96	94.64
Degree to which the medics listened to you and/or your family	98.91	95.00	3.91	94.36
Appropriateness of Emergency Medical Transportation treatment	97.73	94.12	3.61	93.70
Skill of the medics	99.00	95.71	3.29	94.93
Extent to which the ambulance arrived in a timely manner	95.37	92.13	3.24	92.58
Skill of the person driving the ambulance	97.92	95.00	2.92	94.42
Extent to which the medics kept you informed about your treatment	96.74	94.12	2.62	93.14
Decreases	Current	Previous	(+/-)	National DB
Extent to which you were told what to do until the ambulance arrived	88.68	94.53	-5.85	92.50
Willingness of the staff in our billing office to address your needs	90.62	95.00	-4.38	88.50
Professionalism of the staff in our billing office	90.62	95.00	-4.38	88.44
Overall rating of the care provided by our Emergency Medical Transportation service	95.70	97.66	-1.96	93.60
Comfort of the ride	89.00	89.74	-0.74	87.71
Extent to which the services received were worth the fees charged	91.75	92.31	-0.56	87.91
Likelihood of recommending this ambulance service to others	95.88	96.09	-0.22	93.33





Greatest Scores Above Benchmarks by Question

Highest Above Benchmark	Current	(+/-)	National DB
Skill of the medics	99.00	4.07	94.93
Degree to which the medics took your problem seriously	98.96	4.32	94.64
Degree to which the medics listened to you and/or your family	98.91	4.55	94.36
Skill of the person driving the ambulance	97.92	3.50	94.42
Medics' concern for your privacy	97.83	4.11	93.72
Appropriateness of Emergency Medical Transportation treatment	97.73	4.03	93.70
Extent to which medics included you in the treatment decisions (if applicable)	97.37	4.62	92.75
Cleanliness of the ambulance	96.88	1.91	94.96
Extent to which the medics kept you informed about your treatment	96.74	3.60	93.14
Degree to which the medics relieved your pain or discomfort	96.25	5.37	90.88







Key Drivers — This section shows the relative importance of each question to the respondents' overall satisfaction. The greater the coefficient number, the more important the issue is to your patients' overall satisfaction. The questions are arranged based on their weighted importance value.

Question	Your Score	Correlation Coeffecient
Willingness of the staff in our billing office to address your needs	90.63	.907487046
Professionalism of the staff in our billing office	90.63	.907487046
Extent to which the services received were worth the fees charged	91.75	.906549798
Care shown by the medics who arrived with the ambulance	95.00	.888307142
How well did our staff work together to care for you	94.57	.887587963
Extent to which medics cared for you as a person	95.83	.880787526
Extent to which our staff eased your entry into the medical facility	95.45	.867252029
Cleanliness of the ambulance	96.88	.860010159
Extent to which medics included you in the treatment decisions (if applicable)	97.37	.842686389
Helpfulness of the person you called for ambulance service	95.83	.842501375
Degree to which the medics relieved your pain or discomfort	96.25	.824434803
Degree to which the medics listened to you and/or your family	98.91	.813225144
Degree to which the medics took your problem seriously	98.96	.81290013
Skill of the medics	99.00	.81261352
Skill of the person driving the ambulance	97.92	.811873035
Extent to which the medics kept you informed about your treatment	96.74	.77594127
Medics' concern for your privacy	97.83	.683189723
Concern shown by the person you called for ambulance service	95.83	.667819398
Appropriateness of Emergency Medical Transportation treatment	97.73	.612749171
Extent to which you were told what to do until the ambulance arrived	88.68	.574276363
Comfort of the ride	89.00	.566479906
Extent to which the ambulance arrived in a timely manner	95.37	.56286962





Company Comparisons — The following chart gives a comparison of the mean score for each question as scored by comparable companies. Your company is highlighted. There is also a green-shaded highlight of the highest score for each question. This will show how you compare to similar companies.

	Your	Comparison Companies			5		
	Company	Α	В	С	D	Е	F
Helpfulness of the person you called for ambulance service	95.83	89.29	90.47	92.38	93.97	94.12	98.75
Concern shown by the person you called for ambulance service	95.83	91.67	91.39	92.89	93.60	94.49	98.75
Extent to which you were told what to do until the ambulance	88.68	95.83	89.98	92.08	92.13	93.75	97.37
Extent to which the ambulance arrived in a timely manner	95.37	83.44	90.03	90.02	94.16	94.23	96.43
Cleanliness of the ambulance	96.88	93.75	93.39	94.19	95.28	94.93	98.81
Comfort of the ride	89.00	83.33	81.99	82.23	90.08	88.32	86.90
Skill of the person driving the ambulance	97.92	91.67	93.38	93.42	94.91	94.74	96.43
Care shown by the medics who arrived with the ambulance	95.00	90.63	94.87	93.99	94.87	96.15	97.50
Degree to which the medics took your problem seriously	98.96	96.43	94.44	93.34	94.59	96.15	98.75
Degree to which the medics listened to you and/or your family	98.91	84.50	94.28	93.07	93.99	95.72	98.75
Skill of the medics	99.00	100.00	94.70	94.03	94.84	95.72	97.37
Extent to which the medics kept you informed about your	96.74	92.86	92.72	92.58	92.32	94.41	93.75
Extent to which medics included you in the treatment decisions	(if 97.37	89.29	93.03	92.17	92.39	92.54	94.74
Degree to which the medics relieved your pain or discomfort	96.25	82.29	90.58	88.90	90.70	91.42	93.75
Medics' concern for your privacy	97.83	90.63	93.67	92.95	93.24	94.93	96.25
Extent to which medics cared for you as a person	95.83	82.29	94.88	93.75	94.23	96.43	98.75
Professionalism of the staff in our billing office	90.63	50.33	88.48	88.50	85.92	92.76	88.24
Willingness of the staff in our billing office to address your needs	90.63	50.33	89.73	88.22	85.75	93.06	91.18
How well did our staff work together to care for you	94.57	89.29	93.60	91.90	93.06	95.00	97.50
Extent to which our staff eased your entry into the medical facili	y 95.45	81.38	94.01	92.77	93.23	94.33	97.50
Appropriateness of Emergency Medical Transportation treatment	97.73	92.86	93.02	92.74	93.63	94.48	95.00
Extent to which the services received were worth the fees charge	91.75	78.71	88.32	87.33	87.41	91.41	91.67
Overall rating of the care provided by our Emergency Medical	95.70	87.50	93.88	92.56	93.77	95.61	96.25
Likelihood of recommending this ambulance service to others	95.88	81.38	93.70	92.34	92.70	95.21	97.50
Overall score	93.27	87.04	92.20	91.77	92.85	94.26	95.82





Benchmark Comparison

benefiniark comparison						
	Your Company	Total DB	Similar Sized	Michigan	MHR	CAAS
Helpfulness of the person you called for ambulance service	95.83	93.61	93.78	92.83	92.53	93.78
Concern shown by the person you called for ambulance service	95.83	93.56	93.60	93.02	92.81	93.65
Extent to which you were told what to do until the ambulance	88.68	92.50	92.54	91.82	91.78	92.52
Extent to which the ambulance arrived in a timely manner	95.37	92.58	92.68	91.26	91.00	92.75
Cleanliness of the ambulance	96.88	94.96	95.07	94.59	94.36	94.94
Comfort of the ride	89.00	87.71	87.41	84.86	83.91	87.53
Skill of the person driving the ambulance	97.92	94.42	94.40	94.20	93.84	94.35
Care shown by the medics who arrived with the ambulance	95.00	94.89	94.77	94.47	94.45	94.72
Degree to which the medics took your problem seriously	98.96	94.64	94.63	94.51	94.42	94.55
Degree to which the medics listened to you and/or your family	98.91	94.36	94.44	94.17	94.18	94.30
Skill of the medics	99.00	94.93	94.86	94.63	94.65	94.78
Extent to which the medics kept you informed about your	96.74	93.14	92.97	93.12	93.03	93.02
Extent to which medics included you in the treatment decisions	97.37	92.75	92.81	92.71	92.65	92.65
Degree to which the medics relieved your pain or discomfort	96.25	90.88	90.71	90.56	90.13	90.68
Medics' concern for your privacy	97.83	93.72	93.74	93.71	93.42	93.59
Extent to which medics cared for you as a person	95.83	94.57	94.57	94.71	94.39	94.48
Professionalism of the staff in our billing office	90.63	88.44	87.74	88.83	88.44	88.18
Willingness of the staff in our billing office to address your	90.63	88.50	87.73	89.47	88.93	88.24
How well did our staff work together to care for you	94.57	93.46	93.28	93.16	92.96	93.27
Extent to which our staff eased your entry into the medical	95.45	93.54	93.58	93.49	93.23	93.65
Appropriateness of Emergency Medical Transportation treatment	97.73	93.70	93.74	93.26	93.25	93.73
Extent to which the services received were worth the fees	91.75	87.91	88.01	88.61	88.36	87.81
Overall rating of the care provided by our Emergency Medical	95.70	93.60	93.79	93.42	93.33	93.59
Likelihood of recommending this ambulance service to others	95.88	93.33	93.19	92.89	92.99	93.18
Overall Score	95.66	92.74	92.67	92.43	92.21	92.66





Benchmark Comparison

This section of the report is based off your overall score for the YTD 12-month time period, compared to other benchmark compare groups. An aggregate rolling score is needed to provide stability to the overall score ranking for more meaningful comparisons to other benchmark groups. Each month, the last month in the 12 month period is dropped and the newest month is added. An organization must have a minimum of 100 surveys to be eligible for ranking.

Number of organizations in compare group
Minimum Score
Maximum Score
Mean Score
Your Percentile
Your Rank

Your Company	Total DB	Similar Sized	Michigan	MHR	CAAS
	220	53	29	7	47
22	1.00	1.00	7.63	15.70	1.00
100	100	100	100	100	100
93.59	91.84	91.41	91.26	91.55	92.04
	61st	69th	N/A	75th	64th
	32	6	N/A	2	13

 $\begin{tabular}{ll} \textbf{Minimum Score -} & \textbf{This is the lowest score in the benchmark group.} \end{tabular}$

Maximum Score - This is the highest score in the benchmark group.

Mean Score - This is where your mean score ranks against others in the compare group.

Your Percentile - This is the percentage of scores that fall below your mean score.

Your Rank - This is where your mean score ranks against others in the compare group.





Cumulative Comparisons

This section lists a synopsis of the information about your individual questions and overall scores over the entire lifetime of the dataset. The first column shows the company score and the second column details the total database score.

Overall Facility Rating	Your Score 94.66	Total DB 92.40
Dispatch	94.76	92.23
Helpfulness of the person you called for ambulance service	95.24	92.86
Concern shown by the person you called for ambulance service	95.39	92.62
Extent to which you were told what to do until the ambulance	93.64	91.20
Ambulance	93.91	92.03
Extent to which the ambulance arrived in a timely manner	95.08	92.21
Cleanliness of the ambulance	95.63	94.48
Comfort of the ride	89.55	87.62
Skill of the person driving the ambulance	95.37	93.81
Medic	95.53	93.35
Care shown by the medics who arrived with the ambulance	96.26	94.36
Degree to which the medics took your problem seriously	96.33	94.27
Degree to which the medics listened to you and/or your family	96.18	93.96
Skill of the medics	96.17	94.37
Extent to which the medics kept you informed about your treatment	94.81	92.59
Extent to which medics included you in the treatment decisions (if	94.84	92.36
Degree to which the medics relieved your pain or discomfort	93.50	90.67
Medics' concern for your privacy	95.54	93.35
	96.18	94.24
Extent to which medics cared for you as a person	20120	





Cumulative Comparisons (Continued)

Overall Facility Rating	Your Score 94.66	Total DB 92.40
Billing Office Staff	92.3	88.74
Professionalism of the staff in our billing office	92.30	88.71
Willingness of the staff in our billing office to address your needs	92.30	88.76
Overall Experience	94.58	92.52
How well did our staff work together to care for you	95.38	93.48
Extent to which our staff eased your entry into the medical facility	95.34	93.61
Appropriateness of Emergency Medical Transportation treatment	95.21	93.40
Extent to which the services received were worth the fees charged	90.93	87.90
Overall rating of the care provided by our Emergency Medical	95.32	93.56
Likelihood of recommending this ambulance service to others	95.30	93.19





Top Box Comparisons

The Top Box Analysis displays the number of responses for the entire survey by question and rating. The Top Box itself shows the percentage of "Very Good" responses, the highest rating, for each question. Next to the company rating is the entire EMS DB rating for those same questions.

	Very Poor	Poor	Fair	Good	Very Good	Company % Very Good	EMS DB % Very Good
Overall Company Rating	4	8	5	40	461	89%	78.34%
Dispatch	1	1	1	9	58	82.86%	78.25%
Helpfulness of the person you called for ambulance service	0	0	0	4	20	83.33%	79.66%
Concern shown by the person you called for ambulance service	0	0	1	2	21	87.50%	79.00%
Extent to which you were told what to do until the ambulance arrived	1	1	0	3	17	77.27%	76.09%
Ambulance	0	3	1	10	86	86.00%	76.87%
Extent to which the ambulance arrived in a timely manner	0	1	0	2	24	88.89%	77.49%
Cleanliness of the ambulance	0	0	0	3	21	87.50%	82.13%
Comfort of the ride	0	2	1	3	19	76.00%	66.41%
Skill of the person driving the ambulance	0	0	0	2	22	91.67%	81.46%
Medic	0	3	0	13	190	92.23%	81.58%
Care shown by the medics who arrived with the ambulance	0	1	0	2	22	88.00%	84.45%
Degree to which the medics took your problem seriously	0	0	0	1	23	95.83%	84.30%
Degree to which the medics listened to you and/or your family	0	0	0	1	22	95.65%	83.50%
Skill of the medics	0	0	0	1	24	96.00%	84.12%
extent to which the medics kept you informed about your treatment	0	0	0	3	20	86.96%	79.55%





Top Box Comparisons (Continued)

	Very Poor	Poor	Fair	Good	Very Good	Company % Very Good	EMS DB % Very Good
Overall Company Rating	4	8	5	40	461	89%	78.34%
Extent to which medics included you in the treatment decisions (if applicable)	0	0	0	2	17	89.47%	79.30%
Degree to which the medics relieved your pain or discomfort	0	1	0	0	19	95.00%	74.43%
Medics' concern for your privacy	0	0	0	2	21	91.30%	80.24%
Extent to which medics cared for you as a person	0	1	0	1	22	91.67%	84.34%
Billing Office Staff	0	0	2	2	12	75.00%	65.95%
Professionalism of the staff in our billing office	0	0	1	1	6	75.00%	65.70%
Willingness of the staff in our billing office to address your needs	0	0	1	1	6	75.00%	66.20%
Overall Experience	3	1	1	6	115	91.27%	78.63%
How well did our staff work together to care for you	0	1	0	2	20	86.96%	80.21%
Extent to which our staff eased your entry into the medical facility	0	0	1	2	19	86.36%	79.93%
Appropriateness of Emergency Medical Transportation treatment	0	0	0	2	20	90.91%	80.40%
Extent to which the services received were worth the fees charged	1	0	0	0	11	91.67%	68.69%
Overall rating of the care provided by our Emergency Medical Transportation service	1	0	0	0	22	95.65%	81.28%
Likelihood of recommending this ambulance service to others	1	0	0	0	23	95.83%	81.24%

